





Result Presentation Q1 FY17





### Safe Harbor



Certain statements in this document may be forward-looking statements which are based on some assumptions and expectations of future events. Such forward-looking statements are subject to certain risks and uncertainties like regulatory changes, domestic or international economic developments, and many other factors that could cause the actual results to differ materially from those contemplated by the relevant forward-looking statements.

Further, past performance is not necessarily indicative of future results. Given these risks, uncertainties and other risk factors, viewers of this presentation are cautioned not to place undue reliance on these forward looking statements. Sutlej Textiles and Industries Ltd will not be in any way responsible for any action taken based on such statements and undertakes no obligation to publicly update, amend, modify or revise these forward-looking statements to reflect subsequent events or developments.

## Agenda



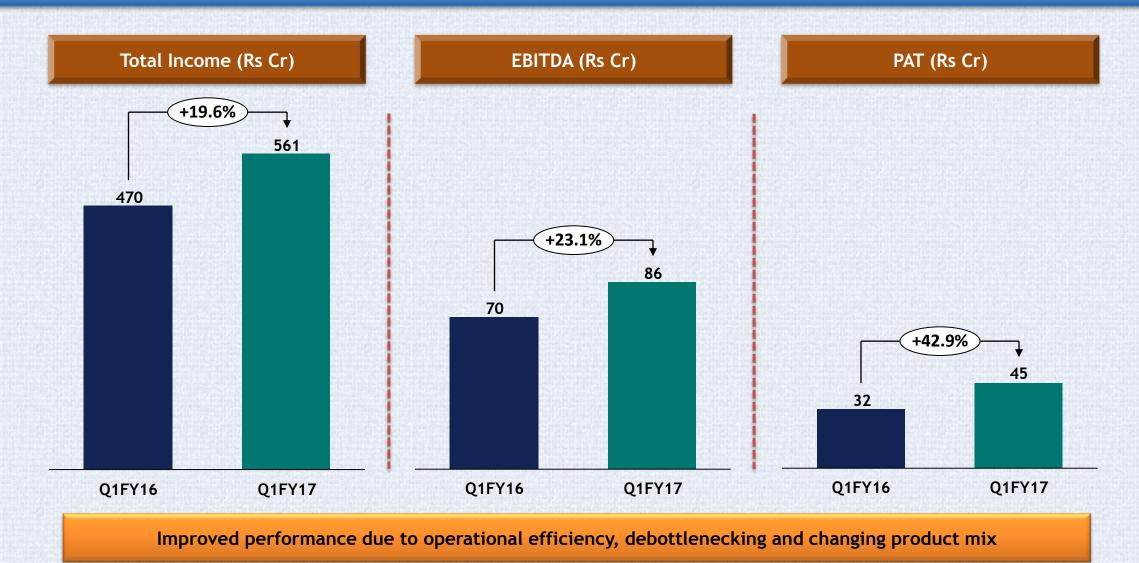
- Q1 FY17 Key Financial Highlights
- Q1 FY17 Key Business Update
- Corporate Overview
- Segment Presence Yarn & Home Textiles
- 5 Annual Financial Performance
- Business Outlook



Q1 FY17 – Key Financial Highlights

## Q1 FY17 – Financial Performance









Rs. In Cr	Q1 FY17 #	Q1 FY16 ##	YoY %	FY16*	FY15*	YoY %
Total income	561	470	19.6%	2,302	1,918	20.0%
Raw Material Cost	307	269		1,330	1,143	
Employee Cost	63	48		236	175	
Other Expenses	105	83		425	328	
EBITDA	86	70	23.1%	311	272	14.3%
Depreciation	21	18		84	70	
Finance Cost	13	12		47	53	
Profit Before Tax & Exceptional items	52	40		180	149	
Exceptional Items		<u>-</u>		4	1	
Tax	7	8		33	33	
Profit After Tax	45	32	42.9%	143	115	24.2%
Earnings Per Share (Rs)	27.52	19.26		87.51	70.48	

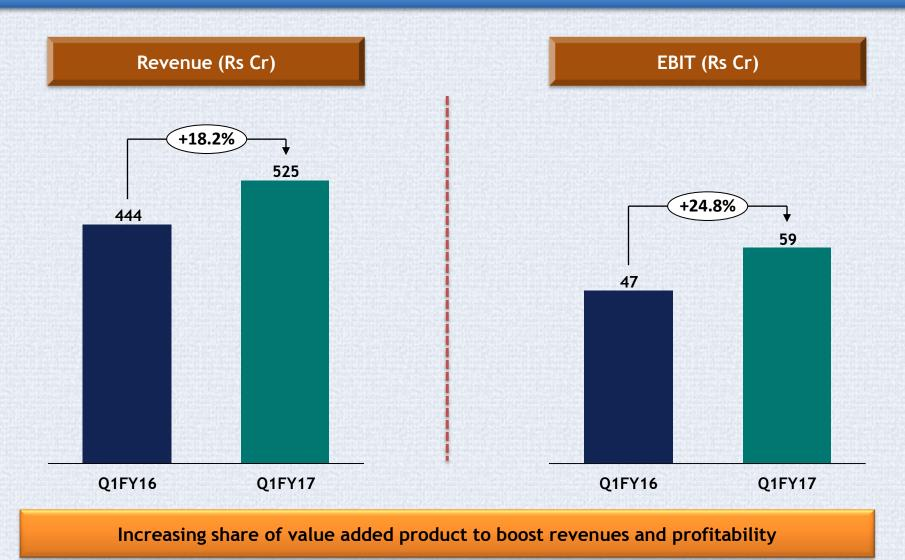
<sup>#</sup> Based on Ind AS

<sup>##</sup> The financial results are exclusive of Birla Textile Mills as per Ind AS

<sup>\*</sup> Based on IGAAP.

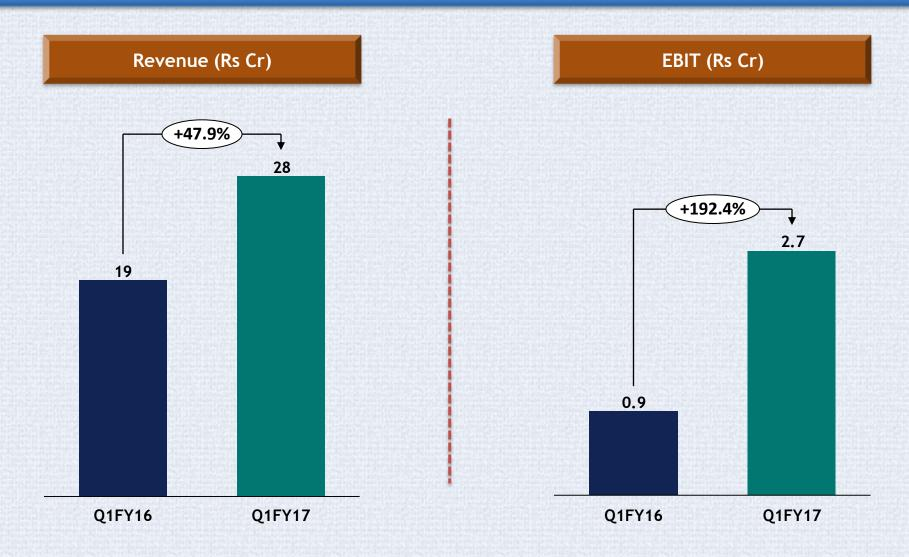
## Yarn segment registering growth











### Comments of Executive Chairman Mr. C. S. Nopany on the results



The Company's concentrated efforts of focusing on specialty yarn products and enhancing home textile capacity facilitated in maintaining the growth momentum during this quarter, as the world grappled with new dimensions of economic uncertainty and stressed rural economy in the country. Our consistent & healthy financial performance enabled upgrading of credit rating to CARE AA for long term bank facilities (Term Loan / Fund based facilities).

With forecast of above-normal monsoon, implementation of 7<sup>th</sup> pay commission and other Government initiatives, we are optimistic about the future. I hope with ongoing expansion projects to scale up the production of value added yarns and Home Textiles the Company will be able to deliver better performance in coming years.





Q1 FY17 – Key Business Update

## Key Business Update and Growth Drivers



### Brown field project - Capacity Expansion of Value Added Products at Bhawanimandi, Rajasthan

☐ Work on the expansion project for adding 35,280 spindles at its Bhawanimandi, Rajasthan facilit crores is progressing as per schedule. The project is likely to commence production in Q4 FY2017.	y at a project cost of Rs.270
☐ Process of Trial run on first 9,000 spindles commenced on 5 <sup>th</sup> August 2016	
☐ Project is being funded by mix of internal accruals and term loans sanctioned under TUFS	
☐ Dedicated capacity focused towards producing Value Added Cotton blended dyed and Mélange Yarn	

### Home Textiles Division expansion on track

	xpansion project to increase installed capacity to 9.6 million metres p.a. is progressing as per schedule and likely to complete y Q4 FY2017
	ut of 54 looms to be installed, the Company has installed 36 looms and has placed order for 18 looms. The present installed apacity has reached to 8.4 million metres p.a.
□ То	otal project cost of Rs.88.5 crores is being funded by mix of internal accruals and term loans sanctioned under TUFS
	ocreased presence in Home Textile segment will result in further strengthening of Company's end to end operations - Yarn to

### Key Business Update and Growth Drivers cont...




### **Modernisation Update**

- □ Invested around Rs.17 crore during the quarter, towards technology up-gradation and debottlenecking, etc. This will result in improvement of efficiency and sustaining plant utilization.
- ☐ Acquired 13 acres of Freehold land near Birla Textile Mills, Baddi at a cost of around Rs.14 crore
- ☐ Intends to deploy further amount of ~Rs.67 crore during the year towards technology up-gradation and debottlenecking, etc.

### Credit Rating upgrades during the Quarter

- □ CARE upgrades STIL rating to CARE AA (Double A) for Long Term Bank Facilities (Term Loan/Fund based limits) from CARE AA(Double A minus) signifying high degree of safety regarding timely servicing of financial obligations. Such facilities carry very low credit risk.
- □ CARE A1+ (A One Plus) for Short Term Bank Facilities (Fund and Non Fund based) and Commercial Paper is affirmed signifying very strong degree of safety regarding timely payment of financial obligations. Such facilities carry lowest credit risk.
- □ For FY 2016-17, Company has discontinued rating engagement with India Ratings and Research Pvt. Ltd. in view of non-requirement of the same under Basel II norms of RBI.



# **Corporate Overview**

### **Company Overview**



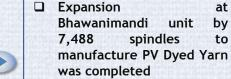
- ☐ India's largest Spun-dyed Yarn manufacturer and leading textile player with presence across value chain from Yarn to Home Textile
  - Increasing capacity of high margin Value-Added Products Cotton blended dyed and Mélange Yarn
- State-of-the-art manufacturing facilities located at Rajasthan, Jammu & Kashmir,
   Himachal Pradesh and Gujarat
  - 377,688 spindles capacity of Yarn
  - 8.4 Million Meters Per Annum capacity of Home Textiles
- ☐ Global footprint with presence spans over 55 countries across Europe, North America, South-East Asia, etc.
- ☐ Fortifying and enduring relationship with marquee clients like Page Industries, Siyaram's, Donear, Shivalik Print, Arrow, Grasim, etc.
- ☐ A publicly-held company with its shares traded on the National Stock Exchange of India Limited (NSE) and BSE Limited (BSE).
- □ Strong Credit Ratings:
  - CARE upgrades STIL rating to CARE AA for Long Term Bank Facilities (Term Loan/Fund based limits) from CARE AA-
  - CARE reaffirmed STIL rating at CARE A1+ for short term bank facilities (Fund and non-fund based) and Commercial Paper



## Journey from spun dyed yarn manufacturer to ...



Incorporated as a result of
Corporate Restructuring in
which Textile Division of
Sutlej Industries Limited
and Damanganga Processor
Limited were demerged



12,672 Spindles added at Bhawanimandi, unit for manufacturing Cotton



2006-07

2009-10

2015-16

2005

2008-09



- Entered Home Textiles segment through Damanganga Home Textiles
- ☐ Expansion of Kathua and Bhawanimandi units by 35,400 spindles and 2,112 spindles respectively to manufacture PV Dyed Yarn completed



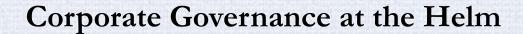
- ☐ Commenced commercial production w.e.f May 1, 2009 from expanded capacity of 31,104 Spindles at Chenab Textile Mills, J&K to manufacture Cotton Mélange and Cotton Blended Dyed Yarn
- Installed 12 MW Thermal Power Plant at Bhanwanimandi unit

2014



- Acquisition of Birla Textile Mills, a unit of Chambal Fertilizers and Chemical Limited
- □ 35,280 spindles commenced work on Brown field expansion project to manufacture Value Added Cotton blended dyed and Mélange Yarn at Rajasthan
- □ 7.1 mmpa commenced expansion of Home Textile facilities at Gujarat

... strengthen end to end operations - Yarns to Home Textile





### **Board of Directors**

Mr. C.S. Nopany	Executive Chairman
Mr. U.K. Khaitan	Independent Non Exec Director
Mr. Amit Dalal	Independent Non Exec Director
Mr. Rajan Dalal	Independent Non Exec Director
Ms. Sonu Bhasin	Independent Non Exec Director
Mr. Rajiv K. Podar	Independent Non Exec Director
Dr. Mahmoodur Rahman	Independent Non Exec Director
Mr. Dilip Ghorawat	Whole Time Director & Chief Financial Officer



Key Executives

	erina di kalendera nadirikan kalendera kalendari kalendari kalendari kalendari kalendari kalendari kalendari k
Mr. S.K. Khandelia	President & CEO
Mr. D.R. Prabhu	Company Secretary

## State of the art manufacturing facilities ...



	Chenab Textile Mills	Rajasthan Textile Mills	Birla Textile Mills	Damanganga Home Textile
Location	Kathua, Jammu & Kashmir	Bhawanimandi, Rajasthan	Baddi, Himachal Pradesh	Daheli, Gujarat
Products	☐ Cotton Mélange Yarns ☐ Man-made Fibre Yarns	☐ Cotton Yarns ☐ Man-made Fibre Yarns	☐ Cotton Yarns ☐ Man-made Fibre Yarns	☐ Home textiles furnishings
Present Capacity	106,175 Spindles for Cotton Mélange Yarns; 97,129 Spindles for Man-made Fibre Yarns	91,008 Spindles	83,376 Spindles	8.4 million metres per annum

.... Strategically located near the marketing centers

### Wide distribution network and marquee clientele



Presence and strong brand image across globe in over 55 countries...



Expanded global foot print ...

...De-risk over dependence on few geography

Evolved as vendor to...



















...partner to leading textile solution providers

## Diverse and wide product portfolio

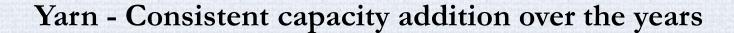


- One stop shop for all kinds of spun dyed yarns
- □ Focus on value added yarns that fetched superior realisations like Cotton Mélange Yarn, Dyed Synthetic Yarn
- Diversified offerings with
   presence across value chain with Yarns & Home Textile

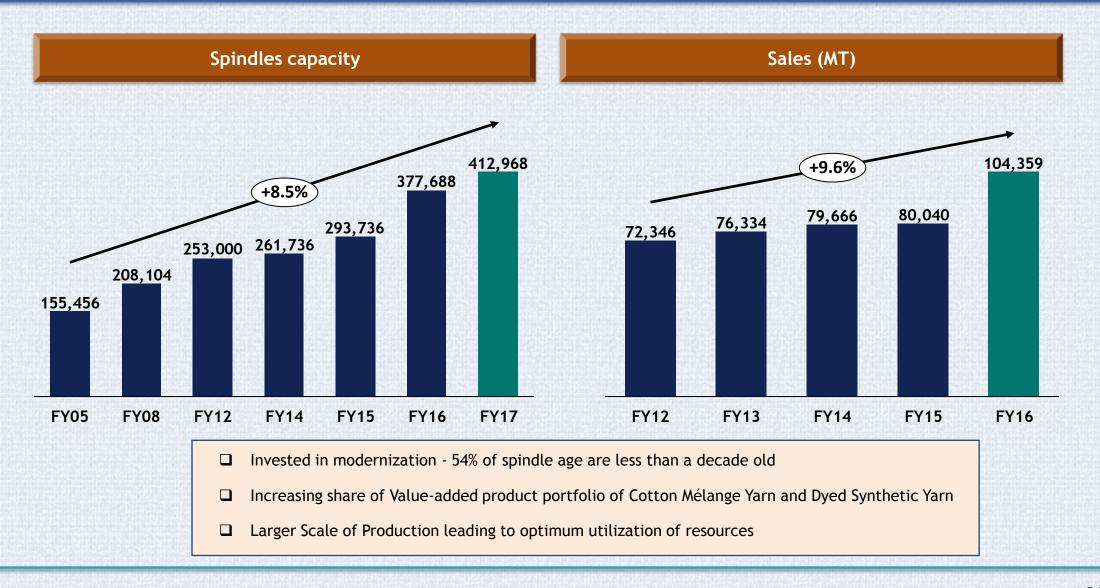




**Segment Presence – Yarn & Home Textiles** 

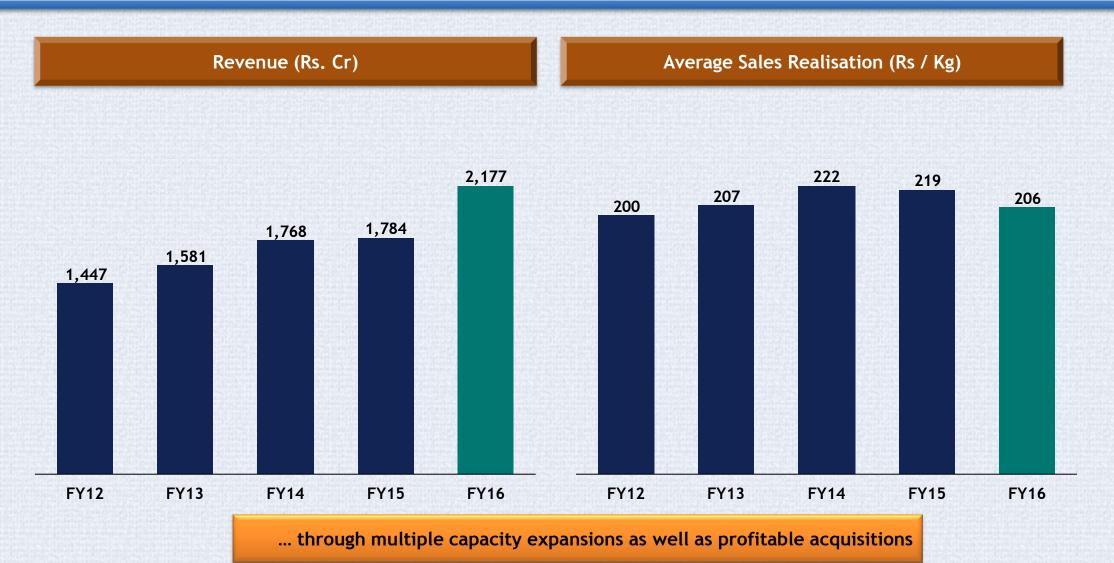






## Registering strong growth in Yarn segment...

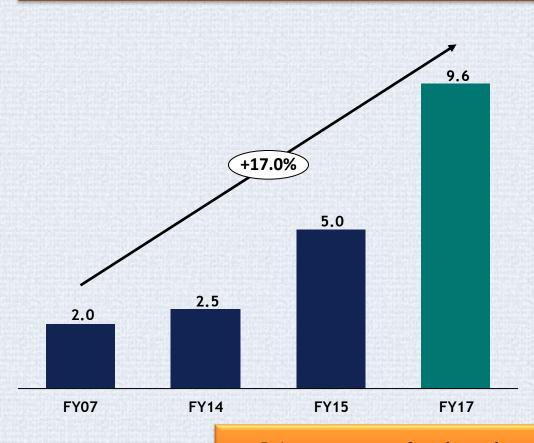




## Home Textiles - Entering Growth Orbit







- ☐ Entered the Home Textiles segment in 2006-07
- ☐ Capacity to expand by 4.6 mmpa to 9.6 mmpa by FY17
- ☐ Continued focus on driving category premiumisation
- ☐ Product range includes
  - Furnishing Fabrics
  - Curtain Fabrics
  - Upholstery Fabrics
- ☐ Current Capacity utilisation over 80%
- ☐ Growing into a sizeable & profitable business
- ☐ Contributes ~5% to the overall revenues to Company

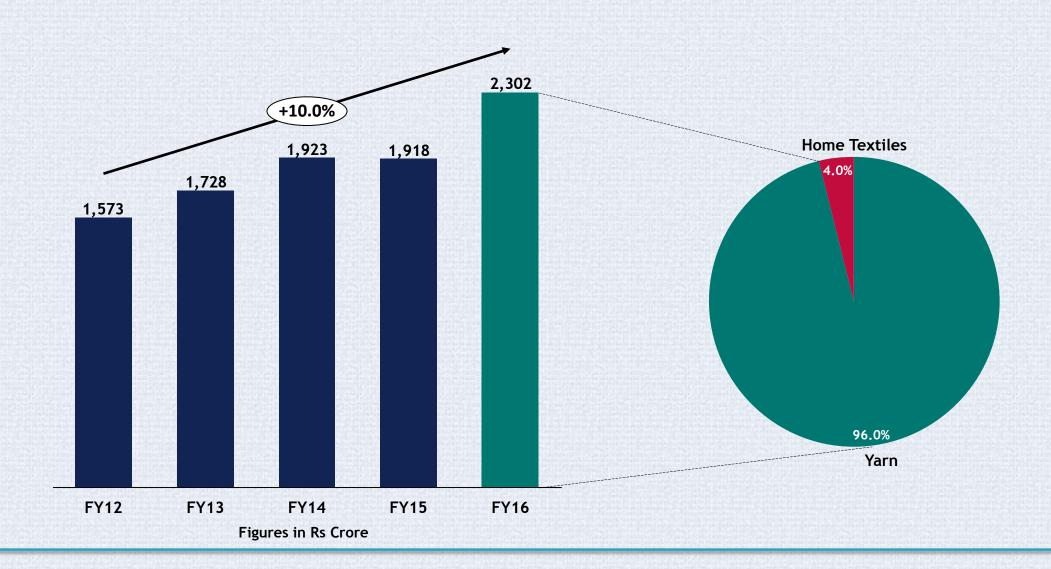
Bring economy of scale and strengthen Company's end to end operations



## **Annual Financial Performance**

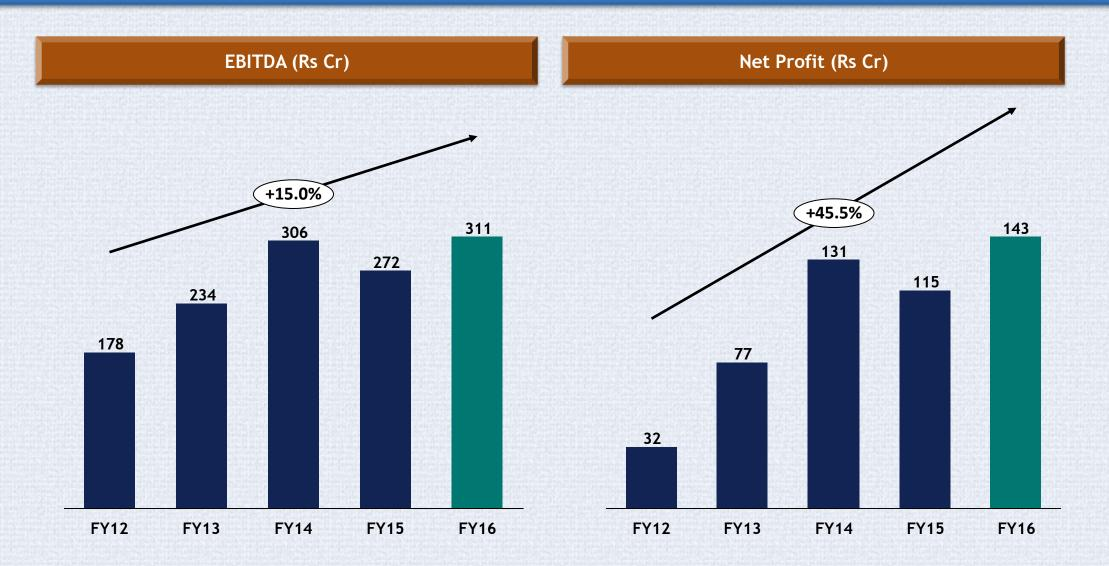
## Total Income at new peak ...





## ... Highest ever profitability





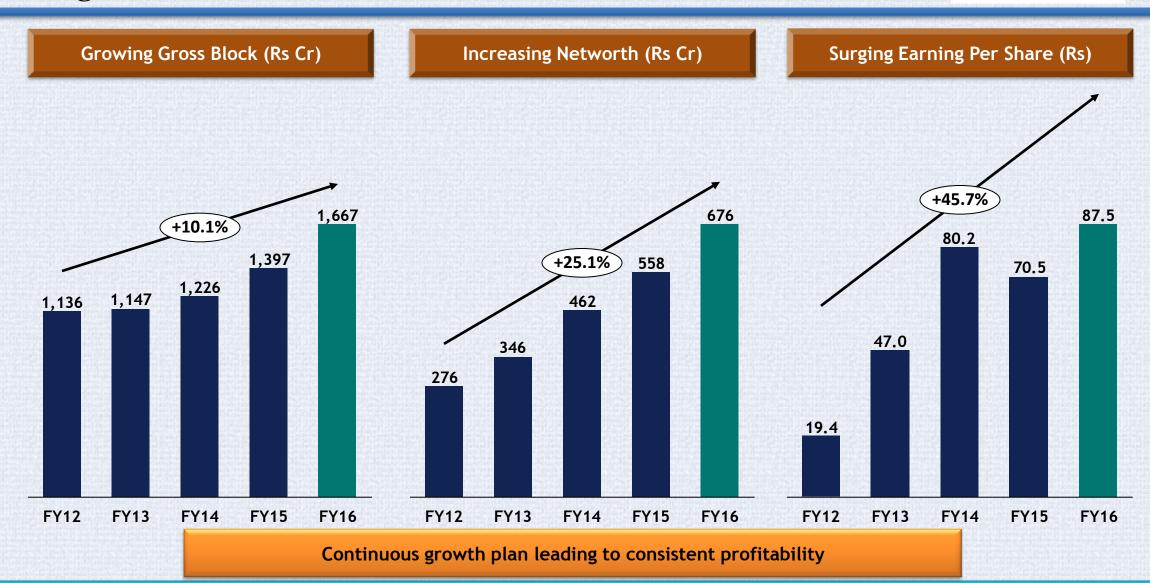
### ... and strong leverage position



**Average Interest Rate of Term** Robust Interest Coverage Improving Total Debt / Equity Ratio Loans (After TUF) 2.6 4.9 4.0 3.8 1.9 1.4 8.0% 7.5% 2.5 7.3% 7.2% 6.8% 1.1 1.1 1.8 FY12 FY13 FY14 FY15 FY16 FY12 FY13 FY14 FY15 FY16 FY12 FY13 FY14 FY15 FY16

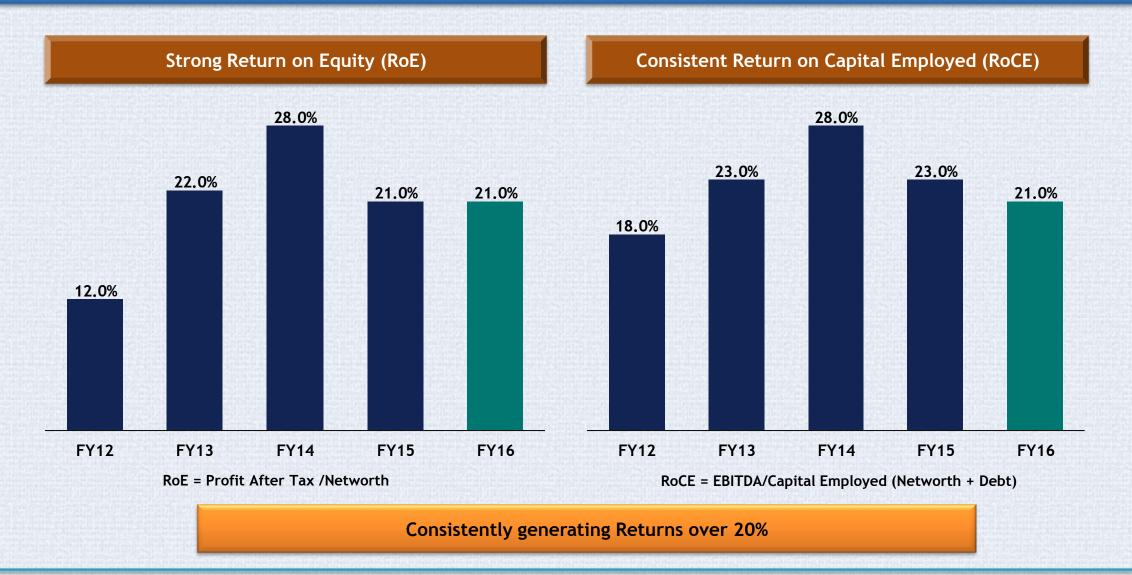
### Strong Balance Sheet...

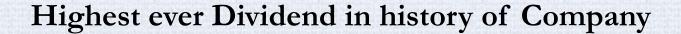




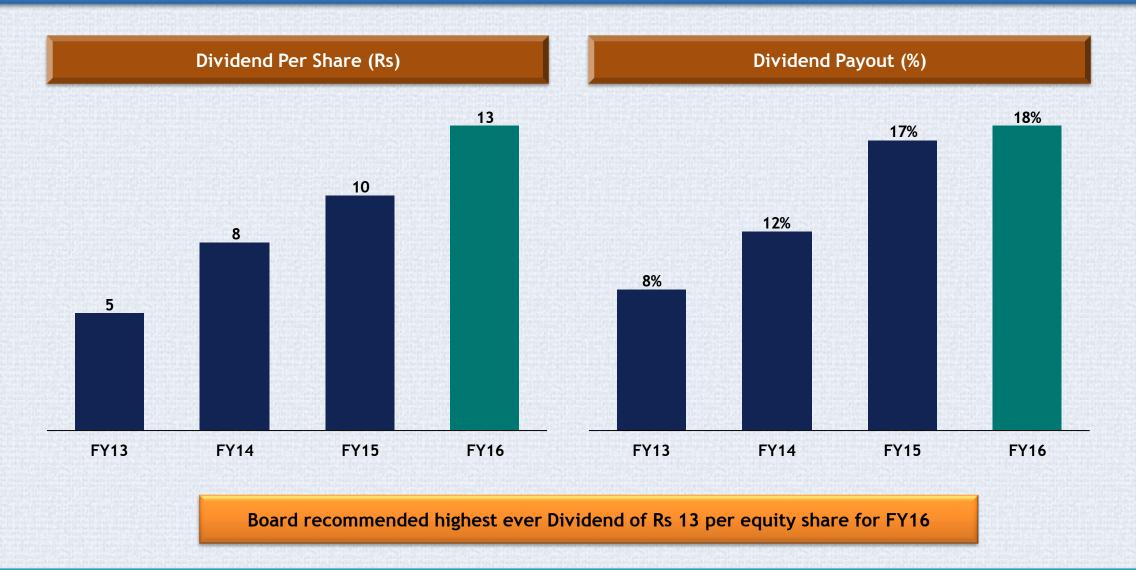
### ...with healthier return ratios in the industry

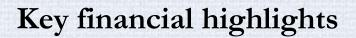














	Rs. in Cr		USD mn			
Particulars	FY14	FY15	FY16	FY14	FY15	FY16
Total Revenues	1,923	1,918	2,302	337	315	339
EBITDA	306	272	311	54	45	46
PAT	131	115	143	23	19	21
Total Assets	1,273	1,341	1,709	223	220	251
Net Worth	462	558	676	81	92	99
Long Term Debt	267	339	427	47	56	63
Total Debt	630	598	767	111	98	113
ROE	28%	21%	21%	28%	21%	21%
Long Term Debt - Equity	0.6	0.6	0.6	0.6	0.6	0.6
Interest Coverage	4.0	3.8	4.9	4.0	3.8	4.9
EPS - Basic & Diluted	80	70	87	1.4	1.1	1.3

USD calculations based on Avgerage rate: FY14: Rs. 57/USD; FY15: Rs. 61/USD; FY16: Rs. 68/USD



# **Business Outlook**

### **Business Outlook**



Niche Value Added Products  Consistent production of high margin value added products to result in greater proportion of Cotton blended dyed and Mélange Yarn in the overall mix

**Growing Core Business** 

Acquisition of BTM & enhancing spindles capacities towards manufacturing Cotton blended dyed and Mélange Yarn to offer synergies and economies of scale

Renewed Focus on Core Business Sharpened focus on core yarn business coupled with renewed strategy for home textile segment to result in improved and diversified product mix

**Growth Drivers** 

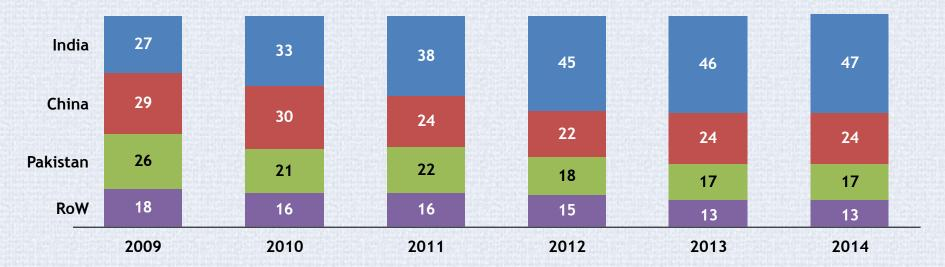
- ☐ Capacity ramp up of value added items, increased capacity under home textile business and lowering of leverage to drive margins and profitability
- ☐ Changing lifestyle, rising disposable income, demand for quality products, recovery in developed economies; rising labor cost & instability in neighboring countries

## **Industry Discussion – Home Textiles**



- ☐ Global Home Textile market is estimated at USD 45 bn
- ☐ India's market share on a continuous uptrend (improved 20% points over the last five years from 27% in 2009 to 47% in 2015)

### India's Market Share on a continuous uptrend

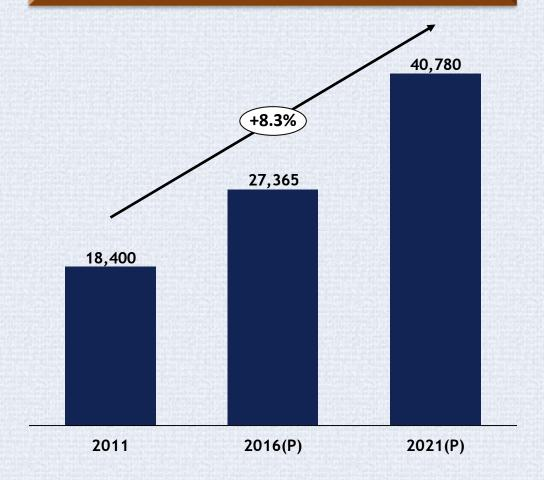


Source: Industry

### **Domestic Home Textile Industry Overview**







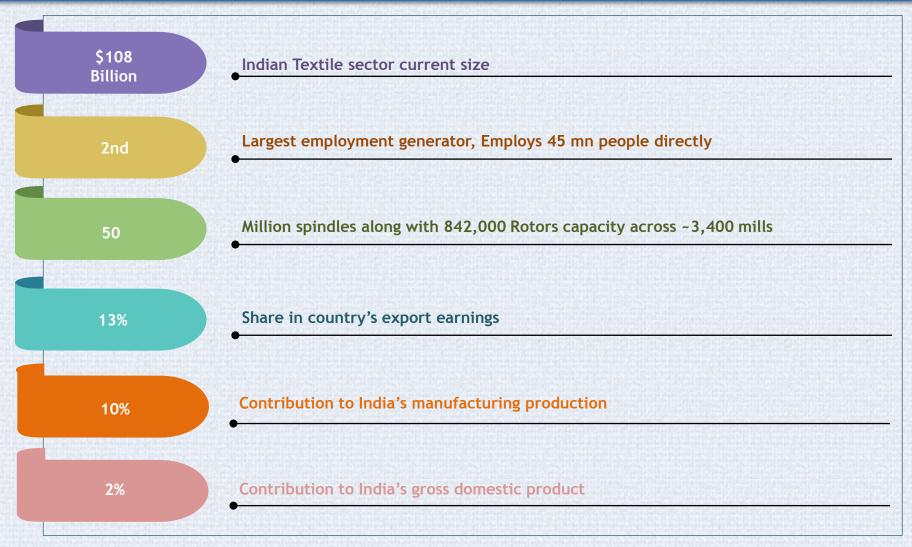
### Category wise market break-up (Rs Cr)

Categories	2011	2016 (P)	2021 (P)	CAGR (%)
Bed Linen	8,965	13,170	19,350	8.0
Towels	3,320	4,840	7,060	7.8
Curtains	1,850	2,975	4,790	10.0
Blankets	1,465	2,040	2,850	6.9
Upholstery	1,190	1,915	3,080	10.0
Kitchen Linen	1,110	1,635	2,400	8.0
Rugs & Carpets	500	790	1,250	9.6
Total	18,400	27,365	40,780	8.3

Source: Technopak

### **Indian Textile Sector - Present**

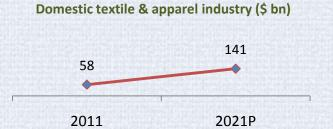


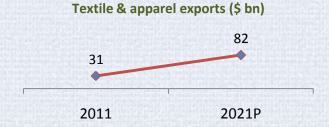


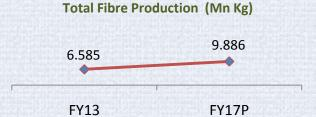
Source: Annual Report of MOT, GOI for 2015-16 and IBEF

### **Indian Textile Sector Potential**



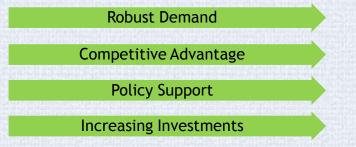






Source: Ministry of Textiles, Planning Commission, Technopak, Aranca Research

> Market Value (2013): USD100 bn



Market Value (2020P): USD 220 bn

Sector expected to witness significant growth resulting in expanding from present size - \$100bn in 2013 to \$220bn by 2020

### **About Us**



Sutlej Textiles and Industries Ltd (STIL) (part of S&P BSE SMALL CAP Index), an ISO 9001:2008 certified Company, is one of India's largest spun dyed yarn manufacturer. Under the leadership of Mr. C S Nopany, Executive Chairman of STIL, a Chartered Accountant and Master of Science in Industrial Administration from Carnegie Mellon University, the Company has focused on value added yarns and home textiles. Over the years, the Company has also successfully carved out a niche for itself and is holding leadership position in the dyed yarn and cotton mélange yarn segment. The total spinning capacity of the Company presently stands at 377,688 spindles.

STIL has a strong global clientele and exports to more than 55 countries. It has presence across major developed and emerging economies like Australia, Argentina, Bangladesh, Bahrain, Belgium, Brazil, Canada, China, Chile, Cuba, Egypt, France, Germany, Hong Kong, Italy, Morocco, New Zealand, Peru, Philippines, Poland, Portugal, Russia, Saudi Arabia, Sri Lanka, Turkey, United States of America, the United Arab Emirates (UAE) and The United Kingdom, among others.

STIL has also been recipient of numerous prestigious awards like Niryat Shree - Gold trophy award for its Export performance in spun yarn; Gold trophy by SRTEPC for best performance for export of fabrics to focused Latin American countries and Silver trophy by SRTEPC for Second best export performance in spun yarn category.

#### For further information, please contact:

Company:	Investor Relations Advisors:
Sutlej Textiles and Industries Ltd	Stellar IR Advisors Pvt. Ltd.
CIN: L17124RJ2005PLC020927	CIN: U74900MH2014PTC259212
Mr. Dilip Ghorawat	Mr. Vikash Verma
Whole Time Director & CFO	Vice President
dilipg@sutlejtextiles.com	vikash.verma@stellar-ir.com
Tel: +91 22 4219 8800	Tel: +91 22 2823 0380/81
www.sutlejtextiles.com	www.stellar-ir.com



# Thank You

